

Security Target for SolarWinds Security Event Manager 2019.4

Version 0.6

10 March, 2022

SolarWinds Worldwide, LLC 7171 Southwest Parkway Building 400 Austin, Texas 78735

DOCUMENT INTRODUCTION

Prepared By:

SolarWinds Worldwide, LLC 7171 Southwest Parkway Building 400 Austin, Texas 78735 http://www.solarwinds.com

REVISION HISTORY

Rev	<u>Description</u>
0.1	Aug 26, 2019 – Initial released
0.2	Mar 06, 2020 – Updated Section 1, Section 2, Section 4, Section 6, Section 7 and Section
	8 to address several comments from the evaluator
0.3	Mar 27, 2020 – Updated Section 1, Section 2, Section 6, Section 7 and Section 8 to
	address several comments and add FTP_TRP.1
0.4	Apr 07, 2020 – updated Section 5, and update OE for SEM Agent to address comments
	from evaluator
0.5	December 30, 2020 – Updated based on CCTL evaluation result
0.6	March 10, 2022 – Amendment of evaluation scope

TABLE OF CONTENTS

1. SECURITY TARGET INTRODUCTION	8
1.1 Security Target Reference	8
1.2 TOE Reference	8
1.3 Evaluation Assurance Level	8
1.4 Keywords	8
1.5 TOE Overview	8
1.5.1 Usage and Major Security Features	
1.5.2 TOE Type	
1.5.3 Required Non-TOE Hardware/Software/Firmware	
1.6 TOE Description	
1.6.1 Physical Boundary	
1.6.2 Logical Boundary	
1.7 TSF Data	
1.8 Evaluated Configuration	13
2. CONFORMANCE CLAIMS	14
2.1 Common Criteria Conformance	14
2.2 Security Requirement Package Conformance	14
2.3 Protection Profile Conformance	14
3. SECURITY PROBLEM DEFINITION	15
3.1 Introduction	
3.2 Assumptions	
3.3 Threats	
3.4 Organisational Security Policies	
4. SECURITY OBJECTIVES	
4.1 Security Objectives for the TOE	
4.2 Security Objectives for the Operational Environment	
2	
5. RATIONALE	
5.1 Rationale for IT Security Objectives	
5.2 Security Requirements Rationale	
5.2.1 Rationale for Security Functional Requirements of the TOE Objectives	
5.2.2 Security Assurance Requirements Rationale	22
6. EXTENDED COMPONENTS DEFINITION	24
6.1 Extended Security Functional Components	
6.1.1 Class FNM: Network Management	
6.1.1.1 FNM_MDC Monitor Data Collection	
6.1.1.2 FNM_ANL Monitor Analysis	
6.1.1.3 FNM_RCT Management React	
6.1.1.4 FNM_RDR Restricted Data Review	
6.2 Extended Security Assurance Components	27
7. SECURITY REQUIREMENTS	28
7.1 TOE Security Functional Requirements	
7.1.1 Security Audit (FAU)	

7.1.1.1 FAU_GEN.1 Audit Data Generation	28
7.1.1.2 FAU_SAR.1 Audit Review	29
7.1.1.3 FAU_SAR.2 Restricted Audit Review	. 29
7.1.2 Identification and Authentication (FIA)	29
7.1.2.1 FIA_ATD.1(1) User Attribute Definition (Web Console)	29
7.1.2.2 FIA_ATD.1(2) User Attribute Definition (CMC Console)	30
7.1.2.3 FIA_SOS.1(1) Verification of Secrets (Web Console)	
7.1.2.4 FIA_SOS.1(2) Verification of Secrets (CMC Console)	30
7.1.2.5 FIA_UAU.2 User Authentication Before any Action	31
7.1.2.6 FIA_UAU.7 Protected Authentication Feedback	31
7.1.2.7 FIA_UID.2 User Identification Before any Action	31
7.1.2.8 FIA_USB.1(1) User-Subject Binding (Web Console)	
7.1.2.9 FIA_USB.1(2) User-Subject Binding (CMC Console)	31
7.1.3 Security Management (FMT)	
7.1.3.1 FMT_MTD.1 Management of TSF Data	
7.1.3.2 FMT_SMF.1 Specification of Management Functions	
7.1.3.3 FMT_SMR.1 Security Roles	
7.1.3.4 FMT_MOF.1 Management of security functions behaviour	. 33
7.1.4 Network Management (FNM)	
7.1.4.1 FNM_MDC.1 Monitor Data Collection	
7.1.4.2 FNM_ANL.1 Monitor Analysis	
7.1.4.3 FNM_RCT.1 Management React	
7.1.4.4 FNM_RDR.1 Restricted Data Review	
7.1.5 Protection of the TSF (FPT)	
7.1.5.1 FPT_STM.1 Reliable Time Stamps	
7.1.6 Trusted Path (FTP)	
7.1.6.1 FTP_TRP.1 Trusted Path	
7.1.7 Cryptographic operation (FCS)	
7.1.7.1 FCS_COP.1(1) Cryptographic operation	
7.1.7.2 FCS_COP.1(2) Cryptographic operation	
7.1.7.3 FCS_COP.1(3) Cryptographic operation	
7.1.7.4 FCS_CKM.1(1) Cryptographic key generation	
7.1.7.5 FCS_CKM.1(2) Cryptographic key generation	
7.1.7.6 FCS_CKM.1(3) Cryptographic key generation	
7.1.7.7 FCS_CKM.4(1) Cryptographic key destruction	
7.1.7.8 FCS_CKM.4(2) Cryptographic key destruction	
7.1.7.9 FCS_CKM.4(3) Cryptographic key destruction	36
7.2 TOE Security Assurance Requirements	37
7.3 CC Component Hierarchies and Dependencies	
8. TOE SUMMARY SPECIFICATION	. 39
8.1 Security Functions	. 39
8.1.1 Audit	
8.1.2 Identification and Authentication	
8.1.3 Management	
8.1.4 Log and Event Management	
8.1.5 Secure Communication	. 40

LIST OF TABLES

Table 1 -	SEM Software/Hardware Minimum Requirements	10
Table 2 -	TSF Data Descriptions	12
Table 3 -	Assumptions	15
Table 4 -	Threats	15
Table 5 -	Organisational Security Policies (OSPs)	16
Table 6 -	Security Objectives for the TOE	17
Table 7 -	Security Objectives of the Operational Environment	17
Table 8 -	Threats, Assumptions, and OSPs to Security Objectives Mapping	19
Table 9 -	Threats, Assumptions and OSPs to Security Objectives Rationale	20
Table 10 -	SFRs to Security Objectives Mapping	21
Table 11 -	Security Objectives to SFR Rationale	21
Table 12 -	Auditable Events	29
Table 13 -	TSF Data Detail	32
Table 14 -	EAL2+ Assurance Requirements	37
Table 15 -	TOE SFR Dependency Rationale	37

ACRONYMS LIST

CC	Common Criteria
	Central Processing Unit
EAL	Evaluation Assurance Level
GB	GigaByte
GHz	GigaHertZ
GUI	Graphical User Interface
HTTPS	HTTP Secure
IDS	Intrusion Detection System
IP	Internet Protocol
	Information Technology
I&A	Identification and Authentication
	Operating System
OSP	Organisational Security Policy
SFR	Security Functional Requirement
SIEM	Security Information and Event Management
ST	Security Target
SEM	Security Event Manager
TLS	Transport Layer Security
	Target of Evaluation
TSF	

1. Security Target Introduction

This Security Target (ST) describes the objectives, requirements, and rationale for the TOE. The language used in this Security Target is consistent with the *Common Criteria for Information Technology Security Evaluation*, *Version 3.1 Revision 5*. As such, the spelling of terms is presented using the internationally accepted English.

1.1 Security Target Reference

Security Target for SolarWinds Security Event Manager 2019.4, Version 0.6, March 10, 2022.

1.2 TOE Reference

SolarWinds Security Event Manager (SEM) 2019.4.

1.3 Evaluation Assurance Level

Assurance claims conform to EAL2 (Evaluation Assurance Level 2) from the *Common Criteria* for *Information Technology Security Evaluation*, Version 3.1 Revision 5, and augmented by ALC_FLR.2.

1.4 Keywords

SIEM, Log Manager, Event Manager, Security Information and Event Manager

1.5 TOE Overview

1.5.1 Usage and Major Security Features

The Target of Evaluation is SolarWinds Security Event Manager (SEM) 2019.4. SEM is a security information and event management (SIEM) virtual appliance that adds value to existing security products and increases efficiencies in administering, managing, and monitoring security policies and safeguards on the network. SEM provides access to log data for forensic and troubleshooting purposes, and tools to help manage log data.

SEM collects, stores, and normalizes log and event data from a variety of sources, and displays that data in a web interface for monitoring, searching, and analysis. Data is also available for scheduled and ad hoc reporting. SEM leverages collected logs, analyzes them in real time, and notifies problem before it causes further damage.

SEM accepts normalized data and raw data from a wide variety of devices. SEM Agents (running on remote systems) normalize the data before sending the data to the SEM. Non-Agent remote devices send their log data in raw form to SEM where it is normalized by device-specific Connectors. SEM Agents are not included in the evaluation.

Alerts are created from normalized data. Alerts are containers SEM uses to display events/messages from SEM monitored devices. Log data is processed by SEM's policy engine to correlate data based on user defined Rules; when a user defined condition is detected, an Incident is created and the configured actions are initiated (when applicable). These actions can include notifying users (both locally in the Console and by email), blocking an IP address, shutting down or rebooting a workstation, and passing the alerts on to the SEM database for future analysis and reporting within the Reports application (another separate application running in separate workstation, not within this evaluation scope). Actions that are dependent upon processing by remote

systems that are outside the scope of the TOE are not included in the evaluation. The following diagram illustrates the basic data flow through SEM.

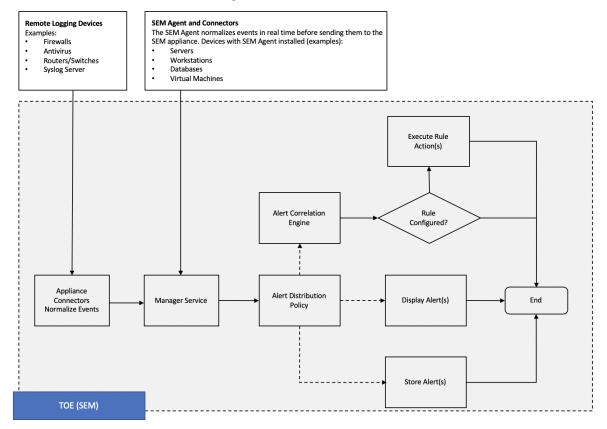


Figure 1 – Basic Data Flow

Within SEM, Filters organize Alerts into user-defined real-time views. Filters are always related to the user who is using them and can be shared between users. Only real-time data is displayed in Filters.

Rules configured by users are applied against the Alerts to determine if additional actions should be taken. Rules can be used to detect multiple instances of specific events (within a designated time period) as well as correlate multiple types of Alerts. Triggered Rules create an Incident; Incidents may be viewed in real-time or via nDepth.

Users primarily interact with SEM with the Console, which is a GUI interface accessed via web browsers from remote workstations. Both real-time viewing and historical viewing (via nDepth) may be performed. The Console supports multiple roles. Roles are assigned to sessions when users successfully complete Identification and Authentication with SEM. From the Console, the Administrator able to access the management functions as specified in Section 6.1.3.2 of this document. Credentials are collected via the GUI and validated by SEM. SEM also supports credential validation by a third-party authentication server, but this functionality is not included in the evaluation.

1.5.2 TOE Type

Network Management

1.5.3 Required Non-TOE Hardware/Software/Firmware

The TOE consists of a virtual appliance providing the collection and processing of log and event information.

The virtual appliance is installed on a hypervisor that satisfies the following minimum requirements.

Item	Requirements
Hypervisor	 VMware vSphere ESXi 6.5 and later Microsoft Hyper-V Server 2016 or 2012 R2
CPU Speed	2 GHz
Memory	8 GB
Hard Drive Space	250 GB
Web Browser (required on a remote computer to run the web console)	Google Chrome 71.0.3578 and laterMozilla Firefox 64 and later

Table 1 - SEM Software/Hardware Minimum Requirements

Console users communicate with SEM via a segregated management network to prevent disclosure or modification of the data exchanged with TOE. It is the responsibility of the operational environment to protect the traffic on the management network.

If the log and event data collected from remote systems must be protected from disclosure or modification while in transit to the TOE, this protection must be provided by the operational environment.

1.6 TOE Description

SEM acts as a monitoring and management tool for use by network managers. It collects logs and events from multiple remote third-party systems, and alerts the network managers to specified conditions.

Users interact with the TOE via multiple mechanisms. Consoles (including SEM console, SEM event console and SEM CMC console) are provided for remote interaction with users and administrators for configuration and data access.

1.6.1 Physical Boundary

The TOE consists of SEM Manager (running on virtual appliance). Network devices use TCP or UDP to send syslog data to the SEM, whereas agents running on workstations and servers just use TCP to push log data to the SEM (Refer to Figure 1 for Basic Data Flow). The operational environment will protect communication between the TOE and systems outside the TOE. The physical boundary of the TOE is depicted in Figure 2 (shaded items are within the TOE boundary).

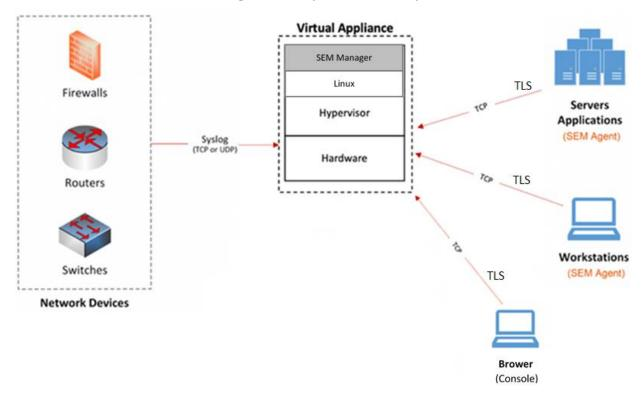


Figure 2 - Physical Boundary

The physical boundary includes the following guidance documentation:

- 1. SolarWinds Security Event Manager Getting Started Guide
- 2. SolarWinds Security Event Manager Installation Guide
- 3. SolarWinds Security Event Manager Administrator Guide
- 4. SolarWinds Security Event Manager V2019.4 Common Criteria Supplement

1.6.2 Logical Boundary

The TOE provides the following security functionality:

- 1. Audit Audit records are generated for specific actions performed by users. The audit records are stored in the database and may be viewed via the Console by authorized users.
- 2. Identification and Authentication When a connection is established to the Console, the TOE prompts the user for login credentials. The credentials are validated by the TOE. If the credentials are valid, the username is used to retrieve the user's security attributes inside the TOE from the TOE database.
- 3. Management The management functionality provides multiple management access mechanisms for users. For each specific TOE security function data, dedicate access table will be established, the security function data privileges for the users vary based upon the

definition. Individual user's access right for TOE security function data is determined by the user's role of TOE.

- 4. Log and Event Management Log and Event information is collected from remote systems. The results are saved and may be viewed by authorized users. Incidents may be generated in response to configured conditions detected about the collected information.
- 5. Secure Communication The TOE can protect the user data from disclosure and modification by using Transport Layer Security (TLS) v1.2 cryptographic protocols to provide communication security over a computer network.

The following functionality included in the SEM product suite is not evaluated:

- Agents executing on remote systems.
- Receipt and processing of NetFlow information.
- Integration with a third party Directory Services for authentication and authorization (e.g. Active Directory).
- Actions dependent upon agents installed on remote systems.

1.7 TSF Data

The following table describes the TSF data.

Table 2 - TSF Data Descriptions

TSF Data	Description
Alerts	Events created from information received from remote systems.
Connectors	Defines the handling of information received from remote devices.
	Attributes include:
	Alias (user friendly name)
	Log file used to hold messages
	Status (e.g. Started)
Dashboard Widgets	Determine the information displayed to Console users on the
	Dashboard screen.
Events	The collection of Alerts, Internal Events, and Incidents. Attributes
	include:
	Event Name
	Event Information
	Insertion IP (name/address of the Appliance that inserted
	the Event into the database)
	Manager (name/address of the controlling Appliance)
	Detection IP (name/address of the system on which the
	Event occurred)
	Insertion Time (time the Event was inserted into the
	database)
	Detection Time (time the Event was detected on the
	remote system or Appliance)
	Severity
	Inference Rule (associated Rule if applicable)
Filters	Define the Events to be displayed in a real-time view.

TSF Data	Description
Groups	Define groupings that can be referenced in Filters and Rules
Incidents	Events resulting from Events correlation performed by the
	Correlation Engine on an Appliance
Internal Events	Events for activities within an appliance, such as a Rule firing or modifying a User Account
Nodes	Defines the remote systems that are sending information to SEM.
	Attributes include:
	• IP Address
	• Name
	Associated Connector
Password Policy	Defines the minimum allowed password length and whether
-	composition complexity is enforced
Rules	Defines conditions to be detected in the Events. Attributes include:
	• Name
	Description
	Conditions
	Correlation Time
	Actions
	Status (e.g. Enabled)
	User subscription
User Accounts	Defines the authorized users of an Appliance. Attributes include:
	• Username
	Password
	• Role

1.8 Evaluated Configuration

The evaluated configuration consists of the following:

- 1. One instance of the SEM installed and executing on a supported hypervisor. The following installation and configuration options must be used:
 - 1. All User Accounts are defined as SEM Users.
 - 2. Custom Widgets are not configured.
 - 3. The Password Policy must be configured to require all passwords to meet complexity requirements.
 - 4. Administrators configure passwords in accordance with the password policies for their organization.
 - 5. The SEM is configured for log message storage and nDepth search.
 - 6. The Enable Global Automatic Updates parameter is not set, since this could cause the TOE to be changed from the evaluated version.

2. Conformance Claims

2.1 Common Criteria Conformance

This ST and the TOE are conformant to the following CC specifications:

- Common Criteria for Information Technology Security Evaluation Part 2: Security Functional Components, Version 3.1, Revision 5, April 2017
 - Part 2 Extended
- Common Criteria for Information Technology Security Evaluation Part 3: Security Assurance Components, Version 3.1, Revision 5, April 2017
 - Part 3 Conformant

2.2 Security Requirement Package Conformance

This ST is conformant to the following assurance package:

• EAL2 Augmented (ALC_FLR.2).

2.3 Protection Profile Conformance

The ST do not claim conformance to any registered Protection Profile.

3. Security Problem Definition

3.1 Introduction

This chapter defines the nature and scope of the security needs to be addressed by the TOE. Specifically, this chapter identifies:

- a) assumptions about the environment,
- b) threats to the assets, and
- c) organisational security policies.

This chapter identifies assumptions as A. assumption, threats as T. threat and organisational security policies as P. policy.

3.2 Assumptions

The specific conditions listed in the following subsections are assumed to exist in the TOE environment. These assumptions include both practical realities in the development of the TOE security requirements and the essential environmental conditions on the use of the TOE.

A.Type	Description
A.ACCESS	The TOE has access to all the IT System data it needs to perform its functions.
A.ENVIRON	The TOE will be located in an environment that provides physical security,
	uninterruptible power, and temperature control required for reliable operation.
A.INSTALL	The Administrator will install and configure the TOE according to the
	administrator guidance.
A.NETWORK	There will be a network that supports communication between TOE and other
	IT systems. This network functions properly.
A.NOEVILADMIN	Administrators are non-hostile and follow the administrator guidance when
	using the TOE.
A.NODISCLOSURE	Credentials passed between the TOE and remote users will be protected from
	disclosure.

Table 3 - Assumptions

3.3 Threats

The threats identified in the following subsections are addressed by the TOE and the Operational Environment.

T.Type	Description
T.MASQUERADE	A user or process may masquerade as another entity in order to gain unauthorized access to TSF data or User Data.
T.TSF_COMPROMISE	A user or process may cause, through an unsophisticated attack, TSF data to be modified.
T.UNIDENT_ACTIONS	The administrator may not have the ability to notice potential security violations such as attempts by users to gain unauthorized access to the TOE, thus limiting the administrator's ability to identify and take action against a possible security breach.

Table 4 - Threats

T.Type	Description
T.COMM	An unauthorized person or unauthorized external IT entity may be able to view, modify, and/or delete security related information or information properties sent between TOE and user consoles.

3.4 Organisational Security Policies

An organisational security policy is a set of rules, practices, and procedures imposed by an organisation to address its security needs.

Table 5 - Organisational Security Policies (OSPs)

P.Type	Organisational Security Policy
P.ACCACT	Users of the TOE shall be accountable for their actions within the TOE.
P.ACCESS	All data collected and produced by the TOE shall only be used for authorized purposes.
P.ANALYZ	Analytical processes and information to derive conclusions about element or network problems must be applied to data received from managed elements and appropriate notification to users generated.
P.MANAGE	The TOE shall only be managed by authorized users.
P.PASSWORDS	Passwords for User Accounts defined in the TOE shall initially configured by Administrators.

4. Security Objectives

This section identifies the security objectives of the TOE and the TOE's Operational Environment. The security objectives identify the responsibilities of the TOE and the TOE's Operational Environment in meeting the security needs. Objectives of the TOE are identified as *O.objective*. Objectives that apply to the operational environment are designated as *OE.objective*.

4.1 Security Objectives for the TOE

The TOE must satisfy the following objectives.

Table 6 - Security Objectives for the TOE

О.Туре	Description		
O.AUDITS	The TOE must record audit records for data accesses and use of the system functions.		
O.AUDIT_REVIEW	The TOE will provide the capability to view audit and system data information in a human readable form.		
O.MANAGE	The TOE will provide all the functions and facilities necessary to support the administrators in their management of the security of the TOE.		
O.MONITOR	The TOE will monitor the performance and status of the configured Managed Elements and generate alerts when configured conditions are detected.		
O.PASSWORDS	The TOE will permit Administrators to configure passwords for User Accounts defined in the TOE.		
O.TIME	The TOE will provide reliable timestamps.		
O.TOE_ACCESS	The TOE will provide mechanisms that control a user's logical access to the TOE.		
O.COMM	The TOE must protect the confidentiality of its dialogue between itself and user consoles.		

4.2 Security Objectives for the Operational Environment

The TOE's operational environment must satisfy the following objectives.

Table 7 - Security Objectives of the Operational Environment

OE.Type	Description
OE.COMM	The Operational Environment will protect communication between the TOE, SEM Agent and systems outside the TOE.
OE.ENVIRON	The Administrator will install the TOE in an environment that provides physical security, uninterruptible power, and temperature control required for reliable operation.
OE.INSTALL	The Administrator will install and configure the TOE according to the administrator guidance.
OE.INTROP	The IT Systems which the TOE monitors is interoperable with the TOE

OE.Type	Description
OE.NETWORK	The Administrator will install and configure a network that supports communication between TOE and other IT systems. The administrator will ensure that this network functions properly.
OE.NOEVILADMIN	Administrators are non-hostile and follow the administrator guidance when using the TOE.

5. Rationale

This chapter provides the rationale for the selection of the IT security requirements, objectives, assumptions and threats. It shows that the IT security requirements are suitable to meet the security objectives, Security Requirements, and TOE security functional.

5.1 Rationale for IT Security Objectives

This section of the ST demonstrates that the identified security objectives are covering all aspects of the security needs. This includes showing that each threat, assumption, and organisational security policy is addressed by a security objective.

The following table identifies for each threat and assumption, the security objective(s) that address it.

Security **OE.NOEVILADMIN** O.AUDIT REVIEW O.TOE ACCESS O.PASSWORDS **Objectives OE.NETWORK OE.ENVIRON** OE.INSTALL O.MANAGE O.MONITOR **OE.INTROP** O.AUDITS OE.COMIM O.COMIM O.TIME Threats, OSPs & Assumptions A.ACCESS X A.ENVIRON X X A.INSTALL A.NETWORK X A.NOEVILADMIN X A.NODISCLOSURE X P.ACCACT X X X X P.ACCESS X X X P.ANALYZ X P.MANAGE P.PASSWORDS X X X T.MASQUERADE T.TSF COMPROMISE X T.UNIDENT ACTIONS X X X T.COMM X

Table 8 - Threats, Assumptions, and OSPs to Security Objectives Mapping

The following table describes the rationale for the threats, assumptions, and organisational security policies to security objectives mapping.

Table 9 - Threats, Assumptions and OSPs to Security Objectives Rationale

ТҮРЕ	Security Objectives Rationale			
A.ACCESS	The OE.INTROP objective ensures the TOE has the needed access.			
A.ENVIRON	OE.ENVIRON addresses this assumption by restating it as an objective for			
	the Administrator to satisfy.			
A.INSTALL	OE.INSTALL objective ensures the TOE is installed per the vendor			
	guidance, which addresses scalability.			
A.NETWORK	OE.NETWORK addresses this assumption by restating it as an objective			
	for the Administrator to satisfy.			
A.NOEVILADMIN	OE.NOEVILADMIN addresses this assumption by restating it as an			
	objective for the Administrator to satisfy.			
A.NODISCLOSURE	OE.COMM addresses the policy by requiring the environment to supply			
	functionality to protect the communication between remote systems and			
	TOE.			
P.ACCACT	The O.AUDITS objective implements this policy by requiring auditing of all data accesses and use of TOE functions. The O.TIME objective supports this policy by providing a time stamp for insertion into the audit records. The O.TOE_ACCESS objective supports this policy by ensuring each user is identified and authenticated. The O.AUDIT_REVIEW objective helps to mitigate this threat by providing the Administrator with the ability to review the actions taken by users.			
P.ACCESS	O.MANAGE defines the access privileges to the data for the supported			
	roles. O.TOE_ACCESS requires the TOE to control access based upon the user's role.			
P.ANALYZ	O.MONITOR requires the TOE to analyze information collected from the managed elements to detect conditions specified by administrators.			
P.MANAGE	O.TOE_ACCESS requires the TOE to control access based upon the user's role, which requires the TOE to bind a role to each user's session.			
P.PASSWORDS	O.PASSWORDS addresses this policy by requiring the TOE to provide functionality for Administrators, but not non-Administrators, to configure passwords.			
T.MASQUERADE	O.TOE_ACCESS mitigates this threat by controlling the logical access to the TOE and its resources. By constraining how and when authorized users can access the TOE this objective helps mitigate the possibility of a user attempting to login and masquerade as an authorized user. OE.COMM mitigates this threat by protecting data when it is transferred between remote systems and the TOE.			
T.TSF_COMPROMISE	O.MANAGE is necessary because an access control policy is not specified			
1.151_COMI ROMISE	to control access to TSF data. This objective is used to dictate who is able to			
	view and modify TSF data.			
T.UNIDENT_ACTIONS	The O.AUDITS objective helps to mitigate this threat by recording actions			
	for later review.			
	The O.AUDIT_REVIEW objective helps to mitigate this threat by providing the Administrator with the ability to review the actions taken by administrators. The O.TIME helps to mitigate this threat by ensuring that correct			
TOOM	timestamps are available for audit records.			
T.COMM	The O.COMM objective helps to protect the confidentiality of its dialogue between SEM Manager and user console.			

5.2 Security Requirements Rationale

5.2.1 Rationale for Security Functional Requirements of the TOE Objectives

This section provides rationale for the Security Functional Requirements demonstrating that the SFRs are suitable to address the security objectives.

The following table identifies for each TOE security objective, the SFR(s) that address it.

O.AUDIT REVIEW O.TOE_ACCESS O.PASSWORDS Security Objectives O.MONITOR O.MANAGE O.AUDITS O.COMM O.TIME **SFRs** FAU_GEN.1 X FAU_SAR.1 X FAU_SAR.2 FIA_ATD.1 X FIA_SOS.1 X FIA_UAU.2 X FIA_UAU.7 X FIA UID.2 X FIA_USB.1 FMT_MTD.1 X FMT_SMF.1 X FMT SMR.1 X X FMT MOF.1 X FNM MDC.1 FNM_ANL.1 X FNM_RCT.1 X FNM_RDR.1 X X FPT_STM.1 X FTP TRP.1 X FCS_COP.1 X X FCS CKM.1 X FCS_CKM.4

Table 10 - SFRs to Security Objectives Mapping

The following table provides the detail of TOE security objective(s).

Table 11 - Security Objectives to SFR Rationale

Security Objective	SFR and Rationale
O.AUDITS	FAU_GEN.1 requires the TOE to generate audit log records for a specified set of security-relevant events.

Security Objective	SFR and Rationale		
O.AUDIT_REVIEW	FAU_SAR.1 requires the TOE to provide authorized users with a mechanism to review audit logs.		
	FAU_SAR.2 requires the TOE to prevent unauthorized users from reading the audit logs.		
O.MANAGE	FIA_ATD.1 (all iterations) define the security attributes that must be able to be managed for users of the TOE.		
	FMT_MTD.1 defines the data access privileges associated with each role. FMT_MOF.1 requires the TOE to specify the restrictions on which role is able to manage the TOE's user accounts		
	FMT_SMF.1 defines the specific security management functions to be supported.		
	FMT_SMR.1 defines the specific security roles to be supported. FNM_RDR.1 requires the TOE to provide information collected from managed elements to be displayed in human readable form.		
O.MONITOR	FNM_MDC.1 requires the TOE be able to collect and save information about the managed elements		
	FNM_ANL.1 requires the TOE to be able to analyze the information collected about the managed elements.		
	FNM_RCT.1 requires the TOE be able to generate alerts upon detection of configured conditions concerning the managed elements.		
	FNM_RDR.1 requires that data collected about the managed elements and analysis results be able to be viewed in human readable form.		
O.PASSWORDS	FMT_MTD.1 defines the access privileges for Administrators and non-Administrators, stating that only Administrators may configure passwords. FMT_SMR.1 defines the specific security roles to be supported.		
O.TIME	FPT_STM.1 ensures that an accurate timestamp will be available for audit records		
O.TOE_ACCESS	FIA_ATD.1 defines the attributes of users, including a userid that is used by the TOE to determine a user's identity and enforce what type of access the user has to the TOE (e.g., the TOE associates a userid with a role). FIA_UID.2 requires that a user be identified to the TOE in order to access TOE functionality or data. FIA_UAU.2 requires that a Console user be authenticated by the TOE before accessing TOE functionality or data. FIA_UAU.7 provides that the authentication data provided by the user is not echoed back in plaintext, thus serving to protect that data. FIA_USB.1 (all iterations) defines the attributes that are bound to user sessions for the access mechanisms provided by the TOE. FIA_SOS.1 supports the objective by ensuring that all passwords satisfy a minimum complexity policy		
O.COMM	FCS_COP.1 (all iterations) provides encryption operation function. FCS_CKM.1 (all iterations) ensure properly generated the key for encryption operation. FCS_CKM.4 (all iterations) ensure proper destruction of the encryption key after usage. FTP_TRP.1 ensures that data sent by users is protected from modification or disclosure.		

5.2.2 Security Assurance Requirements Rationale

The TOE stresses assurance through vendor actions that are within the bounds of current best commercial practice. The TOE provides, primarily via review of vendor-supplied evidence, independent confirmation that these actions have been competently performed.

The general level of assurance for the TOE is:

- a) Consistent with current best commercial practice for IT development and provides a product that is competitive against non-evaluated products with respect to functionality, performance, cost, and time-to-market.
- b) The TOE assurance also meets current constraints on widespread acceptance, by expressing its claims against EAL2 augmented by ALC_FLR.2 from Part 3 of the Common Criteria.

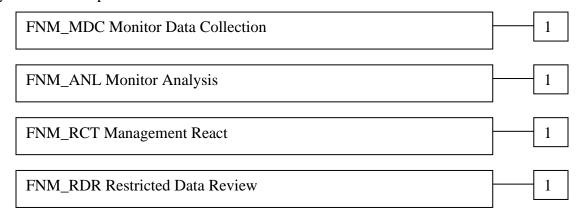
6. Extended Components Definition

6.1 Extended Security Functional Components

6.1.1 Class FNM: Network Management

All of the components in this section are derived from the U.S. Government Protection Profile Intrusion Detection System Analyzer For Basic Robustness Environments

This class of requirements addresses the data collected and analysed by network management systems. The audit class of the CC (FAU) was used as a model for creating the IDS class in the Protection Profile, and the IDS class was used as a model for these requirements. The purpose of this class of requirements is to address the unique nature of network management data and provide for requirements about analysing, reviewing and managing the data. This document uses the term "Monitor data" to refer to the information collected and saved by the collection and analysis functions specified herein.



6.1.1.1 FNM_MDC Monitor Data Collection

Family Behaviour:

This family defines the requirements for the TOE regarding receipt of information related to the status and performance of managed elements.

Component Levelling:



FNM_MDC.1 Monitor Data Collection provides for the functionality to require TSF controlled processing of data received from managed elements regarding their status or performance.

Management:

The following actions could be considered for the management functions in FMT:

a) Management of the configuration information for real-time feeds.

Audit:

There are no auditable events foreseen.

FNM_MDC.1 Monitor Data Collection

Hierarchical to: No other components.

Dependencies: None

FNM_MDC.1.1 The TSF shall be able to normalize and store information received from remote

systems via real-time feeds.

6.1.1.2 FNM_ANL Monitor Analysis

Family Behaviour:

This family defines the requirements for the TOE regarding analysis of information related to status and performance received from managed elements.

Component Levelling:



FNM_ANL.1 Monitor Analysis provides for the functionality to require TSF controlled analysis of data received from monitored devices.

Management:

The following actions could be considered for the management functions in FMT:

a) Configuration of the analysis to be performed.

Audit:

The following actions should be auditable if FAU_GEN Security audit data generation is included in the ST:

a) Minimal: Enabling and disabling of any of the analysis mechanisms.

FNM_ANL.1 Monitor Analysis

Hierarchical to: No other components.

Dependencies: FNM_MDC.1 Monitor Data Collection

FNM_ANL.1.1 The TSF shall perform the analysis function(s) configured for information received from monitored devices.

6.1.1.3 FNM_RCT Management React

Family Behaviour:

This family defines the requirements for the TOE regarding reactions to the analysis of information received from monitored devices.

Component Levelling:



FNM_RCT.1 Management React provides for the functionality to require TSF controlled reaction to the analysis of data received from monitored devices

Management:

The following actions could be considered for the management functions in FMT:

a) the management (addition, removal, or modification) of actions.

Audit:

There are no auditable events foreseen.

FNM_RCT.1 Management React

Hierarchical to: No other components.

Dependencies: FNM_ANL.1 Monitor Analysis

FNM_RCT.1.1 The TSF shall perform the specified action(s) when conditions specified by an authorized user are detected.

6.1.1.4 FNM RDR Restricted Data Review

Family Behaviour:

This family defines the requirements for the TOE regarding review of the monitor data collected by the TOE.

Component Levelling:



FNM_RDR.1 Restricted Data Review provides for the functionality to require TSF controlled review of the monitor data collected by the TOE.

Management:

The following actions could be considered for the management functions in FMT:

a) maintenance (deletion, modification, addition) of the group of users with read access right to the monitor data records.

Audit:

The following actions should be auditable if FAU_GEN Security audit data generation is included in the ST:

- a) Basic: Attempts to read monitor data that are denied.
- b) Detailed: Reading of information from the monitor data records.

FNM RDR.1 Restricted Data Review

Hierarchical to: No other components.

Dependencies: FNM_MDC.1 Monitor Data Collection

FNM_ANL.1 Monitor Analysis

- **FNM_RDR.1.1** The TSF shall provide [assignment: *authorised users*] with the capability to read [assignment: *list of Monitor data*] from the Monitor data.
- **FNM_RDR.1.2** The TSF shall provide the Monitor data in a manner suitable for the user to interpret the information.
- **FNM_RDR.1.3** The TSF shall prohibit all users read access to the Monitor data, except those users that have been granted explicit read-access.

6.2 Extended Security Assurance Components

None

7. Security Requirements

This section contains the functional requirements that are provided by the TOE. These requirements consist of functional components from Part 2 of the CC.

The CC defines operations on security requirements. The font conventions listed below state the conventions used in this ST to identify the operations.

Assignment: indicated in *italics*

Selection: indicated in underlined text

Assignments within selections: indicated in *italics and underlined text*

Refinement: indicated with **bold text** for additions, and strike-through, for deletions.

Iterations of security functional requirements may be included. If so, iterations are specified at the component level and all elements of the component are repeated. Iterations are identified by numbers in parentheses following the component or element (e.g., FAU_ARP.1(1) or FIA_USB.1.1(1)).

7.1 TOE Security Functional Requirements

The functional requirements are described in detail in the following subsections. Additionally, these requirements are derived verbatim from Part 2 of the *Common Criteria for Information Technology Security Evaluation* with the exception of completed operations.

7.1.1 Security Audit (FAU)

7.1.1.1 FAU_GEN.1 Audit Data Generation

FAU_GEN.1.1 The TSF shall be able to generate an audit record of the following auditable events:

- a) Start-up and shutdown of the audit functions;
- b) All auditable events for the not specified level of audit; and
- c) The events in the following table.

Table 12 - Auditable Events

SFR	Event	Details	
FIA_ATD.1, FMT_MOF.1	User account changes	Type of change, user account	
FIA_UAU.2, FIA_SOS.1	Successful Web Console login Failed Web Console login	User identity, IP address of the remote system	
FIA_UID.2, FIA_SOS.1	Successful Web Console login Failed Web Console login	User identity, IP address of the remote system	
FMT_MTD.1	Modifications to the values of TSF data	Entity changed	
FIA_USB.1	User account creation	Username or role assignment	
FPT_STM.1	Time management	Change of time or NTP server	

FAU GEN.1.2 The TSF shall record within each audit record at least the following information:

- a) Date and time of the event, type of event, subject identity (if applicable), and the outcome (success or failure) of the event; and
- b) For each audit event type, based on the auditable event definitions of the functional components included in the PP/ST, the information specified in the Details column of the Table 13 above.

7.1.1.2 FAU_SAR.1 Audit Review

FAU_SAR.1.1 The TSF shall provide *authorized users except Contacts* with the capability to read *all data* from the audit records.

FAU_SAR.1.2 The TSF shall provide the audit records in a manner suitable for the user to interpret the information.

7.1.1.3 FAU SAR.2 Restricted Audit Review

FAU_SAR.2.1 The TSF shall prohibit all users read access to the audit records, except those users that have been granted explicit read-access.

7.1.2 Identification and Authentication (FIA)

7.1.2.1 FIA_ATD.1(1) User Attribute Definition (Web Console)

Refinement Rationale: The TOE provides multiple access mechanisms for users. The security attributes defined for the users vary based upon the mechanism. The collection of iterations addresses the user attribute definitions for the TOE access mechanisms.

FIA_ATD.1.1(1) The TSF shall maintain the following list of security attributes belonging to individual users of the Web Console:

- 1. Username
- 2. Password
- 3. Role

Application Note: Different security attributes are maintained for different TOE access mechanisms. This iteration applies to security attributes for users of the Web Console.

7.1.2.2 FIA ATD.1(2) User Attribute Definition (CMC Console)

FIA_ATD.1.1(2) The TSF shall maintain the following list of security attributes belonging to individual users of the CMC Console:

- 1. Username
- 2. Password

Application Note: Different security attributes are maintained for different TOE access mechanisms. This iteration applies to security attributes for users of the CMC Console.

Application Note: CMC is a bash script that restricts access to the OS, cmc user is actually an OS user.

7.1.2.3 FIA_SOS.1(1) Verification of Secrets (Web Console)

FIA_SOS.1.1(1) The TSF shall provide a mechanism to verify that secrets meet *the following requirements:*

- 1. The password length must be equal to or greater than the configured minimum length.
- 2. Passwords must not match or contain part of the user's user name.
- 3. Passwords must contain characters from three of the following four categories:
 - a. English uppercase characters (A through Z).
 - b. English lowercase characters (a through z).
 - c. Base 10 digits (0 through 9).
 - d. Non-alphanumeric characters (it's possible to use any Unicode character except control characters (0x00-0x1f; 0x7f-0x9f)).

Application Note: Different security attributes are maintained for different TOE access mechanisms. This iteration applies to security attributes for users of the Web Console

7.1.2.4 FIA_SOS.1(2) Verification of Secrets (CMC Console)

FIA_SOS.1.1(2) The TSF shall provide a mechanism to verify that secrets meet *the following requirements:*

- 1. The password length must be equal to or greater than the configured minimum length.
- 2. Passwords must fulfil below requirements:
 - a. Not a palindrome of (i.e., the reverse of) the previous password.
 - b. Not the same character as the previous password with a change of case.
 - c. Not too much like the previous password.
 - d. Not too simple, which is based on length of the password and the number of different types of characters (alpha, numeric, etc.) used.
 - e. Not a rotated version of the old password? (E.g., "billy" and "illyb")

Application Note: Different security attributes are maintained for different TOE access mechanisms. This iteration applies to security attributes for users of the CMC Console. CMC account is a Debian OS account, so that the default password rules of Debian OS applied with additional password checking mentioned above.

7.1.2.5 FIA_UAU.2 User Authentication Before any Action

Refinement Rationale: Authentication is required for Console users.

FIA_UAU.2.1 The TSF shall require each **Console** user to be successfully authenticated before allowing any other TSF-mediated actions on behalf of that user.

7.1.2.6 FIA UAU.7 Protected Authentication Feedback

FIA_UAU.7.1 The TSF shall provide only *dots* to the user while the authentication is in progress.

7.1.2.7 FIA UID.2 User Identification Before any Action

FIA_UID.2.1 The TSF shall require each **Console** user to be successfully identified before allowing any other TSF-mediated actions on behalf of that user.

7.1.2.8 FIA_USB.1(1) User-Subject Binding (Web Console)

FIA_USB.1.1(1) The TSF shall associate the following user security attributes with subjects acting on behalf of that **Web Console** user:

- 1. Username
- 2. Role

FIA_USB.1.2(1) The TSF shall enforce the following rules on the initial association of user security attributes with subjects acting on the behalf of **Console** users: *attributes are bound from the configured parameters for the identified user account.*

FIA_USB.1.3(1) The TSF shall enforce the following rules governing changes to the user security attributes associated with subjects acting on the behalf of **Console** users: *subject attributes do not change during a session*.

Application Note: Different security attributes are bound for different TOE access mechanisms. This iteration applies to security attributes for users of the Web Console.

7.1.2.9 FIA_USB.1(2) User-Subject Binding (CMC Console)

FIA_USB.1.1(2) The TSF shall associate the following user security attributes with subjects acting on behalf of that **CMC Console** user:

1. Username

FIA_USB.1.2(2) The TSF shall enforce the following rules on the initial association of user security attributes with subjects acting on the behalf of **CMC Console** users: *attributes are bound from the configured parameters for the identified user account.*

FIA_USB.1.3(2) The TSF shall enforce the following rules governing changes to the user security attributes associated with subjects acting on the behalf of **CMC Console** users: *subject attributes do not change during a session*.

Application Note: Different security attributes are bound for different TOE access mechanisms. This iteration applies to

security attributes for users of the CMC Console.

7.1.3 Security Management (FMT)

7.1.3.1 FMT_MTD.1 Management of TSF Data

FMT_MTD.1.1 The TSF shall restrict the ability to query, modify, delete, *create and execute* the TSF data specified in Table 14 to users with the roles and permissions specified in Table 14.

Table 13 - TSF Data Detail

TSF Data	Administrator	Auditor	Monitor	Contact	Report	Guest
Connectors	Query, Create, Modify, Delete	Query	None	None	None	Query
Dashboard Widgets	Query, Create, Delete, Execute	Query, Create, Delete, Execute	Query, Execute	None	None	Query, Create, Delete, Execute
Events	Query	Query	Query	None	Query	Query
Filters	Query, Create, Modify, Delete, Execute	Query, Create, Modify, Delete, Execute	Query (Names Only), Execute	None	None	Query, Create, Modify, Delete, Execute
Groups	Query, Create, Modify, Delete	Query (Names Only)	Query (Names Only)	None	Query	Query (Names Only)
Nodes	Query, Create, Modify, Delete	Query	Query	None	Query	Query
Password Policy	Query, Modify	Query, Modify	Query, Modify	Query, Modify	Query, Modify	Query, Modify
Rules	Query, Create, Modify, Delete	Query	Query (Names Only)	None	Query (Names Only)	Query
User Accounts	Query, Create, Modify, Delete	Query	Query (Names Only)	None	Query (Names Only)	Query

7.1.3.2 FMT_SMF.1 Specification of Management Functions

FMT_SMF.1.1 The TSF shall be capable of performing the following management functions:

- 1. Connectors Management (Query, Create, Modify, Delete)
- 2. Desktop Widgets Management (Query, Create, Modify, Delete)
- 3. Filters Management (Query, Create, Modify, Delete)

- 4. Group Management (Query, Create, Modify, Delete)
- 5. Nodes Management (Query, Create, Modify, Delete)
- 6. Password Policy (Query, Modify)
- 7. Rules Management (Query, Create, Modify, Delete)
- 8. User Account Management (Query, Create, Modify, Delete)

7.1.3.3 FMT_SMR.1 Security Roles

FMT_SMR.1.1 The TSF shall maintain the roles

- 1. Administrator
- 2. Auditor
- 3. Monitor
- 4. Contact
- 5. Report
- 6. Guest

FMT_SMR.1.2 The TSF shall be able to associate users with roles.

Application Note: The Report role is automatically assumed for all users of the Reports application; it is never configured by an Administrator.

7.1.3.4 FMT_MOF.1 Management of security functions behaviour

FMT_MOF.1.1 The TSF shall restrict the ability to <u>modify the behaviour of</u> the functions *User Accounts* to *Administrator*

7.1.4 Network Management (FNM)

7.1.4.1 FNM_MDC.1 Monitor Data Collection

FNM_MDC.1.1 The TSF shall be able to normalize and store information received from remote systems via real-time feeds.

7.1.4.2 FNM ANL.1 Monitor Analysis

FNM_ANL.1.1 The TSF shall perform the analysis function(s) configured for information received from monitored devices.

7.1.4.3 FNM_RCT.1 Management React

FNM_RCT.1.1 The TSF shall perform the specified action(s) when conditions specified by an authorized user are detected.

Application Note: For details of actions can take to respond to events, please refer SEM Administrators guide. Section "Actions SEM can take to respond to events".

7.1.4.4 FNM_RDR.1 Restricted Data Review

Refinement Rationale: Events are visible under the "Events" tab real time for monitoring purpose. Authorized user is able to query/read events data.

FNM_RDR.1.1 The TSF shall provide *authorized users except Contacts users* with the capability to read *all data* from the Monitor dataEvents.

FNM_RDR.1.2 The TSF shall provide the Monitor dataEvents in a manner suitable for the user to interpret the information.

FNM_RDR.1.3 The TSF shall prohibit all users read access to the Monitor dataEvents, except those users that have been granted explicit read-access.

7.1.5 Protection of the TSF (FPT)

7.1.5.1 FPT_STM.1 Reliable Time Stamps

FPT_STM.1.1 The TSF shall be able to provide reliable time-stamps.

7.1.6 Trusted Path (FTP)

7.1.6.1 FTP_TRP.1 Trusted Path

FTP_TRP.1.1 The TSF shall provide a communication path between itself and <u>remote</u> users that is logically distinct from other communication paths and provides assured identification of its end points and protection of the communicated data from <u>modification and disclosure</u>.

FTP_TRP.1.2 The TSF shall permit remote users to initiate communication via the trusted path

FTP_TRP.1.3 The TSF shall require the use of the trusted path for <u>initial user authentication</u>, <u>and</u> all further communication after authentication.

7.1.7 Cryptographic operation (FCS)

7.1.7.1 FCS_COP.1(1) Cryptographic operation

FCS_COP.1.1 The TSF shall perform *symmetric de- and encryption* in accordance with a specified cryptographic algorithm *AES128 or AES256 in GCM mode* and cryptographic key sizes *128 bits or 256 bits* that meet the following: *FIPS 197*.

Application Note: Apply for AES algorithm.

7.1.7.2 FCS_COP.1(2) Cryptographic operation

FCS_COP.1.1 The TSF shall perform *authentication* in accordance with a specified cryptographic algorithm *HMAC-Sha1* and cryptographic key sizes *128 bits* that meet the following: *ISO/IEC 9797-2:2011*.

Application Note: Apply for HMAC algorithm.

7.1.7.3 FCS_COP.1(3) Cryptographic operation

FCS_COP.1.1 The TSF shall perform *Diffie-Hellman key agreement* in accordance with a specified cryptographic algorithm *diffie-hellman-group14-sha256 and diffie-hellman-group-exchange-sha2* and cryptographic key sizes *diffie-hellman-group14-sha256*: 2048 bits, diffie-hellman-group-exchange-sha2: 2048 bits to 8192 bits that meet the following: RFC 4419/RFC 3526/RFC 5114.

Application Note: Apply for Diffie-Hellman algorithm.

7.1.7.4 FCS_CKM.1(1) Cryptographic key generation

FCS_CKM.1.1 The TSF shall generate cryptographic keys in accordance with a specified cryptographic key generation algorithm *SSH key derivation* and specified cryptographic key sizes *256 bits* that meet the following: *RFC 4253*.

Application Note: Apply for AES key generation.

7.1.7.5 FCS_CKM.1(2) Cryptographic key generation

FCS_CKM.1.1 The TSF shall generate cryptographic keys in accordance with a specified cryptographic key generation algorithm *SSH key derivation* and specified cryptographic key sizes *128 bits* that meet the following: *RFC 4253*.

Application Note: Apply for HMAC key generation.

7.1.7.6 FCS_CKM.1(3) Cryptographic key generation

FCS_CKM.1.1 The TSF shall generate cryptographic keys in accordance with a specified cryptographic key generation algorithm *diffie-hellman-group-14-sha256* and *diffie-hellman-group-21* and specified cryptographic key sizes 2048 bits to 8192 bits that meet the following: RFC 4419/RFC 3526/RFC 5114.

Application Note: Apply for Diffie-Hellman key generation.

7.1.7.7 FCS_CKM.4(1) Cryptographic key destruction

FCS_CKM.4.1 The TSF shall destroy cryptographic keys in accordance with a specified cryptographic key destruction method *releasing memory so that it is eventually overwritten* that meets the following: *none*.

Application Note: Apply for AES key destruction.

7.1.7.8 FCS_CKM.4(2) Cryptographic key destruction

FCS_CKM.4.1 The TSF shall destroy cryptographic keys in accordance with a specified cryptographic key destruction method *Releasing Memory* that meets the following: *none*.

Application Note: Apply for HMAC key destruction.

7.1.7.9 FCS_CKM.4(3) Cryptographic key destruction

FCS_CKM.4.1 The TSF shall destroy cryptographic keys in accordance with a specified cryptographic key destruction method *Releasing Memory* that meets the following: *none*.

Application Note: Apply for Diffie-Hellman key destruction.

7.2 TOE Security Assurance Requirements

The TOE meets the assurance requirements for EAL2 and is augmented by ALC_FLR.2. These requirements are summarized in the following table.

Table 14 - EAL2+ Assurance Requirements

Assurance Class	Component ID	Component Title
ASE: Security Target Evaluation	ASE_CCL.1	Conformance claims
	ASE_ECD.1	Extended components definition
	ASE_INT.1	ST introduction
	ASE_OBJ.2	Security objectives
	ASE_REQ.2	Derived security requirements
	ASE_SPD.1	Security problem definition
	ASE_TSS.1	TOE summary specification
ADV: Development	ADV_ARC.1	Security architecture description
-	ADV_FSP.2	Security-enforcing functional specification
	ADV_TDS.1	Basic design
AGD: Guidance Documents	AGD_OPE.1	Operational user guidance
	AGD_PRE.1	Preparative procedures
ALC: Life-Cycle Support	ALC_CMC.2	Use of a CM system
	ALC_CMS.2	Parts of the TOE CM coverage
	ALC_DEL.1	Delivery procedures
	ALC_FLR.2	Flaw reporting procedures
ATE: Tests	ATE_COV.1	Evidence of coverage
	ATE_FUN.1	Functional testing
	ATE_IND.2	Independent testing - sample
AVA: Vulnerability Assessment	AVA_VAN.2	Vulnerability analysis

7.3 CC Component Hierarchies and Dependencies

This section of the ST demonstrates that the identified SFRs include the appropriate hierarchy and dependencies. The following table lists the TOE SFRs and the SFRs each are hierarchical to, dependent upon and any necessary rationale.

Table 15 - TOE SFR Dependency Rationale

SFR	Hierarchical To	Dependency	Rationale
FAU_GEN.1	No other components.	FPT_STM.1	Satisfied
FAU_SAR.1	No other components.	FAU_GEN.1	Satisfied
FAU_SAR.2	No other components.	FAU_SAR.1	Satisfied
FIA_ATD.1	No other components.	None	N/A
FIA_SOS.1	No other components.	None	N/A
FIA_UAU.2	FIA_UAU.1	FIA_UID.1	Satisfied by FIA_UID.2
FIA_UAU.7	No other components.	FIA_UAU.1	Satisfied by FIA_UAU.2
FIA_UID.2	FIA_UID.1	None	N/A
FIA_USB.1	No other components.	FIA_ATD.1	Satisfied
FMT_MTD.1	No other components.	FMT_SMF.1,	Satisfied,
		FMT_SMR.1	Satisfied

SFR	Hierarchical To	Dependency	Rationale
FMT_MOF.1	No other components.	FMT_SMF.1, FMT_SMR.1	Satisfied, Satisfied
FMT_SMF.1	No other components.	None	N/A
FMT_SMR.1	No other components.	FIA_UID.1	Satisfied by FIA_UID.2
FNM_MDC.1	No other components.	None	N/A
FNM_ANL.1	No other components.	FNM_MDC.1	Satisfied
FNM_RCT.1	No other components.	FNM_ANL.1	Satisfied
FNM_RDR.1	No other components.	FNM_MDC.1,	Satisfied,
		FNM_ANL.1	Satisfied
FPT_STM.1	No other components.	None	N/A
FTP_TRP.1	No other components.	None	N/A
FCS_COP.1	No other components.	[FDP_ITC.1, or	Satisfied by FCS_CKM.1 and
		FDP_ITC.2, or	FCS_CKM.4
		FCS_CKM.1],	
		FCS_CKM.4	
FCS_CKM.1	No other components.	[FCS_CKM.2,	Satisfied by FCS_COP.1 and
		or	FCS_CKM.4
		FCS_COP.1],	
		FCS_CKM.4	
FCS_CKM.4	No other components.	[FDP_ITC.1, or	Satisfied by FCS_CKM.1
		FDP_ITC.2, or	
		FCS_CKM.1]	

8. TOE Summary Specification

8.1 Security Functions

8.1.1 Audit

Relevant SFRs: FAU_GEN.1, FAU_SAR.1, FAU_SAR.2, FPT_STM.1

The TOE generates audits for the events specified in the table included with FAU_GEN.1. Startup and shutdown of the audit function is equivalent to starting and stopping the SEM. The following fields are included in all audit log records, although not all fields are populated in all records:

- Date/time
- Event Type
- Event information (details of the event)
- User performing the action (if applicable)

Audit records are encrypted and stored in the SEM database. Audit records may be viewed via the Console by viewing Events. All authorized users except Contacts have access to all audit records, subject to the configured Dashboard Widgets and Filters (FAU_SAR.1, FAU_SAR.2). The TOE by default will synchronize date and time with Hypervisor and provide a reliable time stamps to ensures that an accurate timestamp will be available for audit records (FPT_STM.1)

8.1.2 Identification and Authentication

Relevant SFRs: FIA_ATD.1(all iterations), FIA_UAU.2, FIA_UAU.7, FIA_UID.2, FIA_USB.1

When a Console session is initiated, the TOE collects a username and password from the user. Dots are echoed for each character supplied for the password (FIA_UAU.7). Once the credentials are supplied, they are validated by the TOE (FIA_UID.2, FIA_UAU.2). If the credentials are not valid, an error message is displayed, and the user may try again. If the credentials are valid, the security attributes configured for the supplied username (FIA_ATD.1(1), FIA_ATD.1(2)) are bound to the session (FIA_USB.1(1), FIA_USB.1(2)) and the user is given access to the management functions.

8.1.3 Management

Relevant SFRs: FMT_MTD.1, FMT_MOF.1, FMT_SMF.1, FMT_SMR.1, FIA_SOS.1

Management functionality is available to authorized users through the Console. The management functionality available to users is specified in FMT_SMF.1. The functionality made available to individual users is dependent on their security attributes (role). The roles are specified in FMT_SMR.1, and the access privileges available and associated security attributes are specified in FMT_MTD.1. When administrators configure passwords, the TOE enforces minimum complexity rules (FIA_SOS.1). Only the Administrator has the ability to modify the user accounts of the TOE (FMT_MOF.1)

8.1.4 Log and Event Management

Relevant SFRs: FNM ANL.1, FNM MDC.1, FNM RCT.1, FNM RDR.1

Log and event management is performed against monitored devices that provide information to SEM. The data received by SEM is normalized and saved (FNM_MDC.1). Information collected is analyzed according to the configured Rules (FNM_ANL.1). Incidents may be generated based upon conditions detected from the monitored devices and the actions configured in triggered Rules are taken (FNM_ANL.1, FNM_RCT.1).

Events (Alerts, Incidents, and Internal Events) are only available to authorized users of the TOE except Contacts via the Console (FNM_RDR.1). The TOE provides the capability to read these data from the Monitor data. Real-time views are available in the Console via Dashboard Widgets and Filters. Queries against saved data can be performed via the Console (nDepth).

The information collected from the monitored devices, as well as the analysis results, is saved in the TOE database and may be reviewed by authorized users only.

8.1.5 Secure Communication

Relevant SFR: FTP_TRP, FCS_COP.1, FCS_CKM.1, FCS_CKM.4

The TOE can protect the user data from disclosure and modification by using Secure Sockets Layer (SSL) and Transport Layer Security (TLS) v1.2 cryptographic protocols (FCS_COP.1(all), FCS_CKM.1(all), FCS_CKM.4(all)) to provide communication security over a computer network (FTP_TRP.1). It protects data transmitted between SEM Manager and user console.